

www.shantagold.com

JANUARY 2016

Q4 / FY 2015 PRODUCTION & OPERATIONAL UPDATE



Disclaimer

This Document comprises an institutional update presentation (the "Presentation") which has been prepared by and is the sole responsibility of Shanta Gold Limited (the "Company").

This Presentation does not constitute or form part of an admission document, listing particulars or a prospectus relating to the Company or any offer for sale or solicitation of any offer to buy or subscribe for any securities nor shall it or any part of it form the basis of or be relied on in connection with, or act as any inducement to enter into, any contract or commitment whatsoever or constitute an invitation or inducement to engage in investment activity under section 21 of the UK Financial Services and Markets Act 2000. This presentation does not constitute a recommendation regarding any decision to sell or purchase securities in the Company.

Notwithstanding the above, in the United Kingdom, this Presentation is only being given to persons reasonably believed by the Company to be investment professionals within the meaning of paragraph (5) of Article 19 persons in the business of disseminating information within the meaning of Article 47 of the Financial Services and Markets Act 2000 (Financial Promotion) Order 2005 (SI 2005/1529) or to high net worth companies or unincorporated associations within the meaning of paragraph (2) of Article 49 of the Financial Services and Markets Act 2000 (Financial Promotion) Order 2005 (SI 2005/1529), and the Proposed Offer will only be available to such persons who are also qualified investors within the meaning of section 86(7) FSMA purchasing as principal or in circumstances under section 86(2) FSMA. This Presentation is only being sent to persons reasonably believed by the Company to be investment professionals or to persons to whom it may otherwise be lawful to distribute it. If you are not such a person you may not rely on or act upon matters communicated in this Presentation. By accepting this Presentation the recipient represents and warrants that they are a person who falls within the above description of persons entitled to receive this Presentation.

This document has not been approved by an authorised person under Section 21 of the Financial Services and Markets Act 2000 ("FSMA").

This Presentation is not intended to be distributed, or passed on, directly or indirectly, to any other class of person and in any event under no circumstances should persons of any other description rely or act upon the contents of this Presentation. This Presentation and its contents are confidential and must not be distributed or passed on, directly or indirectly, to any other person. This presentation is being supplied to you solely for your information and may not be reproduced, further distributed or published in whole or in part by any other person.

No representation or warranty, express or implied, is made or given by or on behalf of the Company, its advisers or any of their respective parent or subsidiary undertakings or the subsidiary undertakings of any such parent undertakings or any of the directors, officers or employees of any such person as to the accuracy, completeness or fairness of the information or opinions contained in this Presentation and no responsibility or liability is accepted by any person for such information or opinions or for any liability, howsoever arising (directly or indirectly) from the use of this Presentation or its content or otherwise in connection therewith. No person has been authorised to give any information or make any representations other than those contained in this Presentation and, if given and/or made, such information or representations must not be relied upon as having been so authorised. The contents of this Presentation are not to be construed as legal, financial or tax advice.

The information has not been verified nor independently verified by the Company's advisers and is subject to material updating, revision and further amendment.

The Company has not been, and will not be, registered under the United States Investment Company Act of 1940, as amended, and investors will not be entitled to the benefits of that Act. Neither this Presentation nor any copy of it may be taken or transmitted into the United States of America or its territories or possessions (the "United States"), or distributed, directly or indirectly, in the United States, or to any U.S Person as defined in Regulation S under the Securities Act 1933 as amended, including U.S resident corporations or other entities organised under the laws of the United States or any state there of or non-U.S branches or agencies of such corporations or entities or into Canada, Australia, Japan, or the Republic of Ireland. Neither this Presentation nor any copy of it may be taken or transmitted into or distributed in Canada, Australia, Japan, or the Republic of Ireland. Neither this Presentation nor any copy of it may be taken or transmitted into restriction may constitute a violation of United States or other national securities law. Forward-Looking Statements. Information contained in this Presentation may include 'forward-looking statements'. All statements of historical facts included herein, including, without limitation, those regarding the Company's financial position, business strategy, plans and objectives of management for future operations (including development plans and objectives relating to the Company's business) are forward-looking statements.

Such forward-looking statements are based on a number of assumptions regarding the Company's present and future business strategies and the environment in which the Company expects to operate in future. Actual results may vary materially from the results anticipated by these forward-looking statements as a result of a variety of factors. These forward-looking statements speak only as to the date of this Presentation and cannot be relied upon as a guide to future performance. The Company expressly disclaims any obligation or undertaking to disseminate any updates or revisions to any forward-looking statements contained in this Presentation to reflect any changes in its expectations with regard thereto or any change in events, conditions or circumstances on which any statement is based.







About Shanta Gold

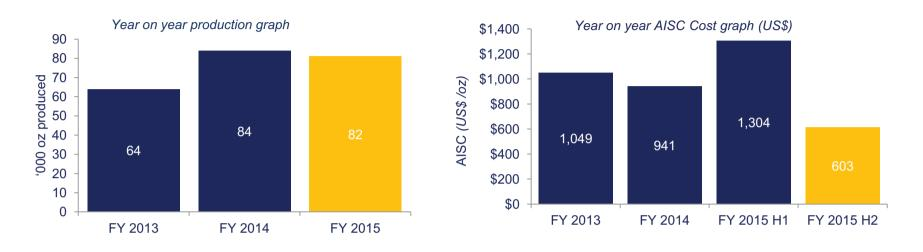
- East Africa-focused gold producer, developer and explorer with 2,500 km² of prospective ground in Tanzania
- Committed to delivering sustainable low-cost mining operations through value engineering and optimisation
- Base case mine plan ("the Plan") delivered Q3 2015 comprises:
 - ongoing surface mining
 - separate tailings recovery project
 - underground mining operation
- NLGM mine life extended to produce 443,000 ounces ("oz") from January 2016 - 2022, with excellent exploration upside within and surrounding the licence area
- Exploration and development to continually add and convert resources as subsequent Mine Plan updates, concurrent to stabilised, economically competitive production
- Exceeded annual gold production guidance for 2015
 - Guidance: 72-77,000 oz and All In Sustaining Costs ("AISC") US\$850-900 / oz
 - Actual: 81,873 oz and AISC of US\$845 / oz
- 2016 annual gold production guidance of 82-87,000 oz at AISC of US\$750-800 /oz

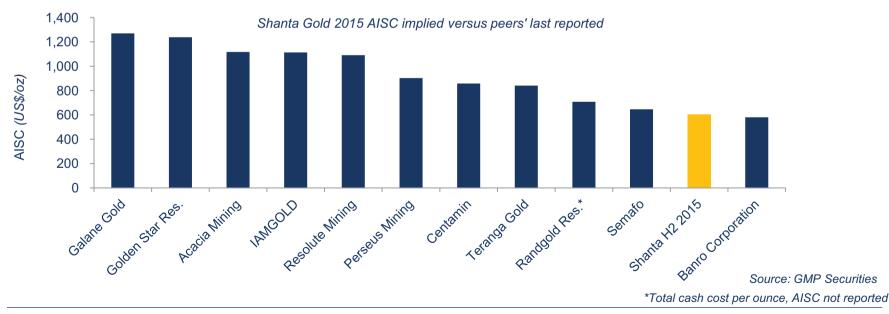


Financial position	
Current Price (pence)*	5.62
52 week range (pence)*	4.13 - 11.25
Shares Outstanding	468.7 million
Market Cap* (GBP)	26.3 million
Cash (US\$)	19.1 million
Net Debt incl. \$25m Convertibles (US\$)	41.1 million
Enterprise Value (US\$)	78.6 million



FY 2015 - NLGM operations









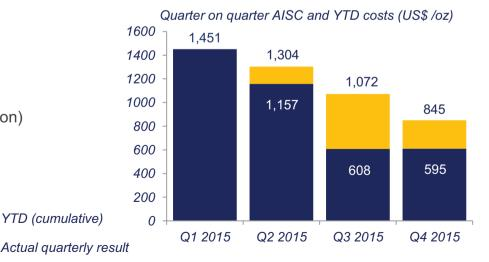


Q4 2015 highlights

- Record gold production of 29,139 oz (Q3: 24,532 oz)
- Gold sales of 29.228 oz at an average price of US\$1,087 per oz ("/oz") (Q3: 26,254 oz at an average price of US\$1,175 /oz)
- Cash Cost of US\$401 /oz (Q3: US\$453 /oz) and AISC of US\$595 /oz (Q3: US\$608 /oz)
- Surpassed 2015 production guidance:
 - Guidance: 72,000-77,000 oz
 - Actual: 81,873 oz _
- Beat 2015 AISC guidance:
 - Guidance: US\$850 /oz to US\$900 /oz
 - Actual: US\$845 /oz _
- Orders placed and deposits paid (US\$3.2 million) for underground equipment and surface infrastructure development

YTD (cumulative)





Shanta Gold Q4 2015 Production & Operational Update January 2016



Production performance quarter-on-quarter

	FY 2015	Q4 2015	Q3 2015	Q2 2015	Q1 2015	Q4 2014
Tonnes ore mined	478,144	184,167	147,324	89,368	57,285	94,846
Tonnes ore milled	563,619	155,622	150,216	119,857	137,924	154,309
Grade (g/t)	4.96	6.50	5.68	4.27	3.38	4.37
Recovery (%)	89.6	89.5	89.5	89.3	90.1	88.2
Gold (ounces)						
Production	81,873	29,139	24,532	14,686	13,516	19,114
Sales	80,622	29,228	26,254	11,590	13,551	24,700
Silver production	121,682	39,153	36,107	22,145	24,278	34,768
Realised gold price (US\$ /oz)	1,163	1,087	1,175	1,222	1,252	1,253

Note: quarterly production results reconciled at year end



Q4 / FY 2015 financial highlights


- Q4 cash generated from operations US\$17.3 m. (Q3: US\$13.2 m)
- Q4 capital expenditure of US\$6.2 m (Q3: US\$7.3 m) including open pit development expenditure
- Year end net debt of US\$41.1 m (Q3: US\$49.1 m) and gross debt of US\$60.2 m (Q3: US\$60.3 m)
- Year end cash balance of US\$19.1 m (Q3: \$11.2 m)
- Continued improved unit cost performance as a result of lower strip ratios, higher gold production and Efficiency Improvement Philosophy
- Forward sales from January 2016 to June 2016 of 30,000 oz at an average price of US\$1,129 /oz

Q4 2015 Cash Cost and AISC of US\$401 /oz and US\$595 /oz respectively

2015 AISC of US\$845 /oz places Shanta in the lowest quartile of current producers

All figures US\$m	2014	2015
Cash generated from operations	39.0	34.9
EBITDA	33.8	29.4
Capital expenditure (including pit pushback)	23.0	28.2
Gross Debt	55.6	60.2
Cash balance	14.9	19.1
Net debt	40.7	41.1







SUMMARY

- Record quarterly gold production of 29,139 oz and gold sales of 29,228 oz
- Cash Cost of US\$401 /oz and AISC of US\$595 /oz
- Exceeded annual production guidance of 72,000-77,000 oz at AISC of US\$850 /oz to US\$900 /oz
- Cash generated from operations of US\$34.9 million including US\$17.3 million in Q4 2015

FIVE YEAR OUTLOOK

- Production for five years from 2016 to average 84,000 oz per annum
- NLGM mine life extended to produce 443,000 oz between January 2016 2022, with potential to subsequently add and convert further resources
- Underground production expected to commence from Q2 2017
- Targeted exploration program advancing multiple near mine and on licence mineralisation
- Subsequent resource upgrades to be added into the mine plan, benefitting from un-utilised mill capacity



DEVELOPMENT

- Underground development team substantially recruited
- Orders placed in Q4 2015 for long lead items for the underground and power projects
- Total deposits paid of US\$3.2 million in Q4 2015
- US\$5.0 million financing being finalised for underground equipment
- Earthworks underway for underground project surface infrastructure
- Financing discussions on-going for the power project


2016 GUIDANCE

- Production: 82-87,000 oz gold
- Costs: US\$750-800 /oz AISC

EXPLORATION / POTENTIAL

- Total resources that sit outside of the Mine Plan at 6.69 million tonnes at 2.91 g/t for 519,000 oz
- Un-utilised mill capacity over the next few years representing 362,000 tonnes of spare throughput
- Ongoing exploration and planning work in 2016 to convert resources to reserves







Strategy: maximise value through optimised use of existing assets and extension of mine life within and in close proximity to the mining licence

- Includes ongoing surface mining, a tailings recovery project and incorporates the underground mining operation
- Extraction of 2.79 Mt for the production of 443,000 oz from January 2016 to Q1 2022 with 133,000 oz (30%) from open pit and 310,000 oz (70%) from underground resulting in combined NPV of US\$110.4 million (US\$1200 /oz)
- A separate tailings recovery project produces a further 19,000 oz with a project NPV of US\$5.1m at an 8% discount rate and a pre-tax IRR of 49%
- Substantial scope to improve the mine plan from further resource delineation unutilised mill capacity over the next five years representing 362,000 tonnes of spare throughput
- Production for next five years averages 84,000 oz pa

Key assumptions

Base-Case Mine Plan Summary						
Open pit and underground reserve	2.65 Mt at 5.9 g/t for 506,000 oz	NPV Gold Price &				
Projected mine life	Six years	Discount Rate Sensitivity				
NPV (post-tax) at 8% (US\$1200 /oz)	US\$110.4 m from 1 Jan 2016	Gold price	Discount rates			
Total capital expenditure over project life	US\$77.6 m from 1 Jan 2016		5%	8%	10%	
Payback period	Three years	US\$1,100/oz	87.3	76.1	69.6	
Life of Mine Cash Cost	US\$535 /oz	US\$1,200/oz	124.8	110.4	102.0	
Life of Mine AISC	US\$695 /oz	US\$1,300/OZ	162.4	144.8	134.5	



