


SINGIDA GOLD PROJECT Project Update



7 October 2020

Disclaimer

This Document comprises an institutional update presentation (the "Presentation") which has been prepared by and is the sole responsibility of Shanta Gold Limited (the "Company").

This Presentation does not constitute or form part of an admission document, listing particulars or a prospectus relating to the Company or any offer for sale or solicitation of any offer to buy or subscribe for any securities nor shall it or any part of it form the basis of or be relied on in connection with, or act as any inducement to enter into, any contract or commitment whatsoever or constitute an invitation or inducement to engage in investment activity under section 21 of the UK Financial Services and Markets Act 2000. This presentation does not constitute a recommendation regarding any decision to sell or purchase securities in the Company.

Notwithstanding the above, in the United Kingdom, this Presentation is only being given to persons reasonably believed by the Company to be investment professionals within the meaning of paragraph (5) of Article 19 persons in the business of disseminating information within the meaning of Article 47 of the Financial Services and Markets Act 2000 (Financial Promotion) Order 2005 (SI 2005/1529) and the Proposed Offer will only be eavailable to such persons who are also qualified investors within the meaning of paragraph (2) of Article 49 of the Financial Services and Markets Act 2000 (Financial Promotion) Order 2005 (SI 2005/1529), and the Proposed Offer will only be eavailable to such persons who are also qualified investors within the meaning of section 86(7) FSMA purchasing as principal or in circumstances undilable to such persons who are also qualified investors within the meaning of section 86(7) FSMA purchasing as principal or in circumstances undirectation 18 persons within the meaning of section 86(7) FSMA purchasing as principal or in circumstances undirectation 18 persons within the meaning of paragraph (2) of Article 49 of the Financial Services and Markets Act 2000 (Financial Persons within the meaning of paragraph (2) of Article 49 of the Financial Services and Markets Act 2000 (Financial Persons within the meaning of paragraph (2) of Article 49 of the Financial Services and Markets Act 2000 (Financial Persons within the meaning of paragraph (2) of Article 49 of the Financial Services and Markets Act 2000 (Financial Persons within the meaning of paragraph (2) of Article 49 of the Financial Services and Markets Act 2000 (Financial Persons within the meaning of paragraph (2) of Article 49 of the Financial Services and Markets Act 2000 (Financial Persons within the meaning of paragraph (2) of Article 49 of the Financial Services and Markets Act 2000 (Financial Persons within the meaning of paragraph (2) of Article 49 of the Financial Services and Markets Act 2000 (Financial Persons who are also qualifi

This document has not been approved by an authorised person under Section 21 of the Financial Services and Markets Act 2000 ("FSMA").

This Presentation is not intended to be distributed, or passed on, directly or indirectly, to any other class of person and in any event under no circumstances should persons of any other description rely or act upon the contents of this Presentation. This Presentation and its contents are confidential and must not be distributed or passed on, directly or indirectly, to any other person. This presentation is being supplied to you solely for your information and may not be reproduced, further distributed or published in whole or in part by any other person.

No representation or warranty, express or implied, is made or given by or on behalf of the Company, its advisers or any of their respective parent or subsidiary undertakings or the subsidiary undertakings of any such parent undertakings or any of the directors, officers or employees of any such person as to the accuracy, completeness or fairness of the information or opinions contained in this Presentation and no responsibility or liability, is accepted by any person for such information or opinions or for any liability, howsoever arising (directly) from the use of this Presentation or its content or otherwise in connection therewith. No person has been authorised to give any information or make any representations other than those contained in this Presentation and, if given and/or made, such information or representations must not be relied upon as having been so authorised. The contents of this Presentation are not to be construed as legal, financial or tax advice.

The information has not been verified nor independently verified by the Company's advisers and is subject to material updating, revision and further amendment.

The Company has not been, and will not be, registered under the United States investment Company Act of 1940, as amended, and investors will not be entitled to the benefits of that Act. Neither this Presentation nor any copy of it may be taken or transmitted into the United States of America or its territories or possessions (the "United States"), or distributed, directly or indirectly, in the United States, or to any U.S Person as defined in Regulation S under the Securities Act 1933 as amended, including U.S resident corporations or other entities organised under the laws of the United States or any state there of or non-U.S branches or agencies of such corporations or entities or into Canada, Australia, Japan, or the Republic of Ireland. Neither this Presentation nor any copy of it may be taken or transmitted into or distributed in Canada, Australia, Japan, or the Republic of Ireland, or any other jurisdiction which prohibits the same except in compliance with applicable securities laws. Any failure to comply with this restriction may constitute a violation of United States or other national securities law. Forward-Looking Statements. Information containing development Judge Veroperation of the Company's financial position, business strategy, plans and objectives of management for future operations (including development plans and objectives relating to the Company's business) are forward-looking statements.

Such forward-looking statements are based on a number of assumptions regarding the Company's present and future business strategies and the environment in which the Company expects to operate in future. Actual results may vary materially from the results anticipated by these forward-looking statements as a result of a variety of factors. These forward-looking statements expend and provided and cannot be relied upon as a guide to future performance. The Company expects yill declaim any obligation or undertaking to disseminate any updates or revisions to any forward-looking statements contained in this Presentation to reflect any changes in its expectations with regard thereto or any change in events, conditions or circumstances on which any statements based.

WWW.SHANTAGOLD.COM

SINGIDA GOLD PROJECT - HIGHLIGHTS

- Construction of Singida is underway
- Reserve-based mine plan gives post-tax NPV $_{8\%}$ of US\$73 m and IRR of 59% at US\$1,900 /oz (approximate current gold spot price)
- Average annual Life of Mine gold production of 32,000 oz at an AISC of US\$869 /oz
- Increases Shanta's group production to c.110,000 oz in the first full year of operation
- Total capital investment of US\$26 m over a 24-month construction period, excluding pre-stripping
- Investment funded from internally generated cash flow
- Over 90% of existing reserves are only 120 metres below surface
- Resources of 9.8 Mt grading 2.11 g/t for 664,000 oz currently sit outside the project economics (but within the Mining Licences), giving significant upside potential
- Expected transformation of the Ikungi region in central Tanzania to benefit local communities

SINGIDA GOLD PROJECT – OVERVIEW

A complementary growth project with low capex requirements and attractive returns

OVERVIEW

- Open pit gold project covering an area of c.98 km² located in prospective greenstone belt within the Ikungi District in the Singida Region of Central Tanzania
- Will become Shanta's second producing mine and a key contributor to the next stage of the company's growth
- In May 2020, announced JORC compliant gold reserve totaling 243 koz at 3.0 g/t
 - 91% of contained gold within reserves are less than 120 metres from surface, highlighting the potential for reserve expansion at depth
- High grade below the open pits suggests future underground mine potential
- The project is fully permitted and financing discussions for its development are well advanced

JORC Reserves and Resources as at 26 May 2020 ¹						
	Ore (Mt)	Grade (g/t Au)	Contained (koz Au)			
Probable Reserves	2.51	3.00	243			
Measured	1.63	3.39	179			
Indicated	4.02	2.36	306			
Measured & Indicated	5.65	2.66	484			
Inferred Resources	6.15	2.12	418			

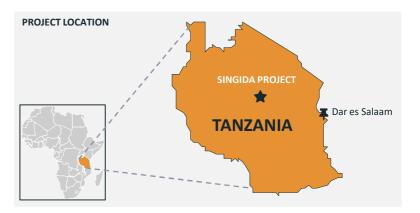
2.38

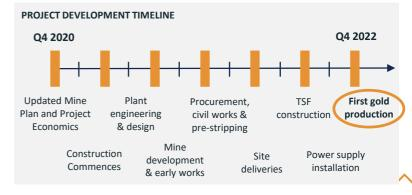
904

11.80



Total Resources





SINGIDA GOLD PROJECT – PROJECT HIGHLIGHTS

Singida is expected to generate an average annual FCF of \$13m over 7yrs at \$1,700/oz gold

ROBUST FUNDAMENTALS

Significant untapped value Landscape

COMPELLING ECONOMICS¹

Gold Reserve (JORC 2012)

243koz @ 3.0g/t

Represents just 26% of total contained Resource. >90% of contained oz are between 0-120 metres from surface

7 gold deposits

Seven significant gold deposits identified over an extensive combined strike of 5km. Extensive historical studies completed.

US\$56m NPV

NPV calculated using LOM gold price of US\$1,700/oz and 8% discount rate. Represents significant value pillar for Shanta

Initial Life of Mine ("LOM")

7 yrs LOM

Several value levers available to extend LOM and Project NPV. Reserve remains shallow and open at depth

Gold Resource (JORC 2012)

484 koz M&I

Gold Resource (JORC 2012) of 11.8Mt @ 2.38 g/t for 904k oz, independently verified

Fully permitted project

3 Mining Licences

Major permitting received, EIA permit secured. All deposits situated within Shanta's existing mining licenses

Unlevered IRR

49% IRR

Attractive IRR with a 3-yr project payback period on upfront construction/stripping costs of US\$37m

LOM AISC

US\$869 /oz

Shanta's experience of tight cost control expected to feed into an efficiently managed and highly cash generative operation

WWW.SHANTAGOLD.COM

SINGIDA GOLD PROJECT – ECONOMICS SUMMARY

Profitable and complementary construction-ready growth project

PROJECT HIGHLIGHTS

Using a LOM gold price of US\$1,700 /oz:

- Post-tax NPV_{8%} of US\$56 m and unlevered post-tax IRR of 49%
- Project payback period of 3 years
- Average EBITDA of US\$27 m p.a. over the LOM
- Average annual gold production of 32koz for an initial 7-year mine life through to at least 2029
- LOM cash costs of US\$843/oz and AISC of US\$869/oz
- Estimated pre-production capital cost of US\$26 m for mine construction, plus US\$10 m for pre-stripping targeting a 1,000 tonne per day open pit operation

NPV (post-tax) sensitivity to Gold Price and Discount Rate (US\$m)				
Discount Rates				
Gold Price	0%	8%	10%	
US\$1,500 /oz	69	39	34	
US\$1,700 /oz	94	56	50	
US\$1,900 /oz	119	73	65	
US\$2,100 /oz	144	90	81	

IRR sensitivity to Gold Price (%)				
Gold price	IRR (%)			
US\$1,500 /oz	38			
US\$1,700 /oz	49			
US\$1,900 /oz	59			
US\$2,100 /oz	68			

Singida Project Economics Summary – Assi	uming \$1,700/oz <i>F</i>	Au Price
Metrics	Units	Results
LOM (excluding construction)	years	7.0
Total material mined	t	36,711,000
Contained gold mined	OZ	243,000
Strip ratio	w:o	14.2:1
Mill throughput	tpy	365,000
Head grade	g/t	3.0
Processing recovery – Gold	%	91.0
Gold production	koz	221
Cash costs	US\$/oz	843
AISC	US\$/oz	869
Pre-production capex	US\$m	36.8
Sustaining capex	US\$m	2.9
NPV _{8%} (post-tax)	US\$m	56.3
Unlevered IRR (post-tax)	%	49%
Average annual EBITDA over LOM	US\$m	27.0

Singida Project Economics Summary – Assuming \$1,900/oz Au Price				
Metrics	Units	Results		
NPV _{8%} (post-tax)	US\$m	73.3		
Unlevered IRR (post-tax)	%	59%		
Average annual EBITDA over LOM	US\$m	32.8		

SINGIDA GOLD PROJECT – MRE BY DEPOSIT

MRE is based on seven gold deposits with a combined strike length of 4.9 km; all deposits are situated within three of Shanta's existing mining licenses

	M	IEASURE	D	11	NDICATE	D	II	NFERRE	D	TOTAL	L RESOL	IRCES
DEPOSIT	TONNES	GRADE	OUNCES	TONNES	GRADE	OUNCES	TONNES	GRADE	OUNCES	TONNES	GRADE	OUNCES
	kt	Au g/t	koz	kt	Au g/t	koz	kt	Au g/t	kt	('000)	Au g/t	koz
GOLD TREE	1,139	3.66	135	1,294	2.39	100	3,274	2.02	213	5,707	2.43	447
JEM	376	2.99	36	542	2.67	46	532	2.92	50	1,451	2.84	133
CORNPATCH WEST	-	-	-	824	2.52	67	565	1.87	34	1,389	2.26	101
CORNPATCH	117	2	8	336	1.98	22	517	2.36	39	970	2.18	69
GUSTAV	-	-	-	148	1.49	7	783	1.85	47	932	1.79	54
VIVIAN	-	-	-	405	2.97	38	125	3.4	14	529	3.07	52
KAIZER CHIEF	-	-	-	475	1.67	25	354	1.98	22	828	1.8	48
TOTAL	1,632	3.39	179	4,024	2.36	305	6,150	2.12	418	11,806	2.38	904

SINGIDA GOLD PROJECT – JORC 2012 RESERVE

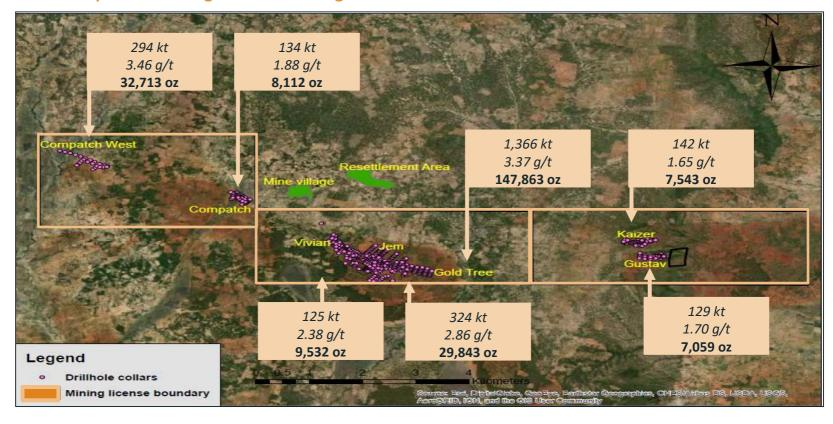
Reserve announced 26 May 2020; represents just 26% of total contained Resource

- Gold Tree, CP West and Jem total 2.0 Mt grading 3.3 g/t for 210 koz reserves
- Significant potential for reserve expansion at depth

	COG (Au g/t)	PROBABLE RESERVES			
DEPOSIT		Tonnes (Kt)	Grade (Au g/t)	Gold (Oz)	
GOLD TREE	0.74	1,366	3.37	147,863	
CORNPATCH WEST	0.78	294	3.46	32,713	
JEM	0.74	324	2.86	29,843	
VIVIAN	0.74	125	2.38	9,532	
CORNPATCH	0.79	134	1.88	8,112	
KAIZER CHIEF	0.78	142	1.65	7,543	
GUSTAV	0.78	129	1.7	7,059	
TOTAL	0.75	2,514	3.00	242,666	

SINGIDA GOLD PROJECT – OPEN PIT RESERVE SUMMARY

Reserves 243k oz at 3.00 g/t, nearly all of which is within 120 metres of surface. Potential for reserve expansion through modest drilling



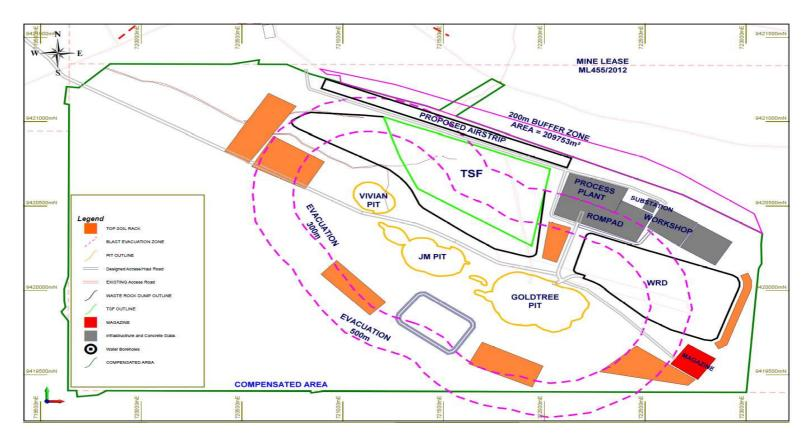
SINGIDA GOLD PROJECT – KEY STUDIES COMPLETED

Various internal and independent studies completed; provides considerable confidence in the Project's potential

Year	Study completed	Responsible party
2009	Initial independent Mineral Resource Estimate	Geologix
2009	Mineralogical Characterisation and Gold Deportment report	SGS
2010	Pre-Feasibility Study	Environmental, Process and Mining Consultants (Pty) ("EPMC")
2013	Amenability test work report	Mintek
2014	Gravity Concentration and Cyanide Leaching study	Peacocke and Simpson
2014	Singida Feasibility Study	DRA
2017	Singida Technical Report	AMC Consultant (UK)
2020	Metallurgical Laboratory Test report	Maelgwyn Mineral Services
2020	Independently verified Mineral Resource Estimate	Pivot Mining Consultants
2020	Updated JORC 2012 gold reserve	Internal



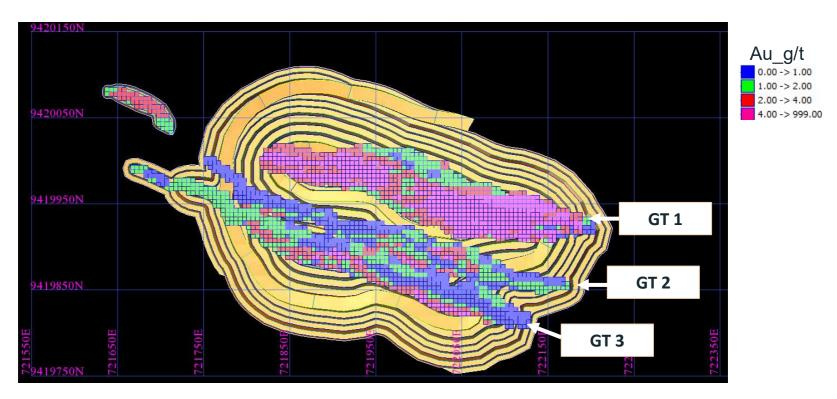
SINGIDA GOLD PROJECT – PROPOSED MINE SITE LAYOUT





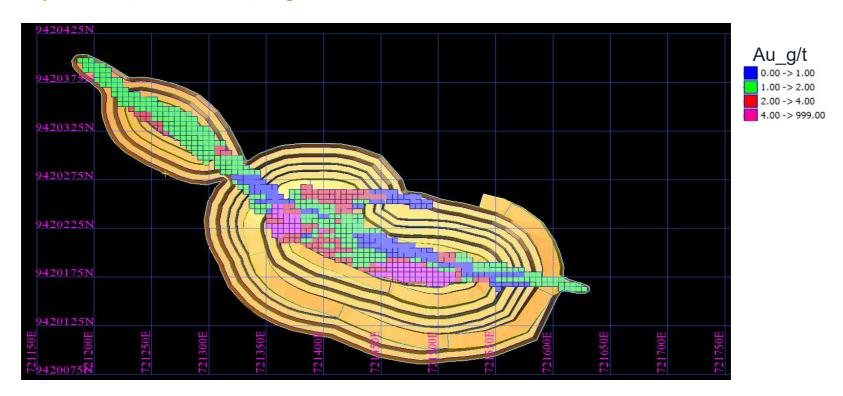
SINGIDA GOLD PROJECT – GOLD TREE – DEPOSIT & PIT DESIGN

Depth – 160m; Width – 310m; Length – 550m



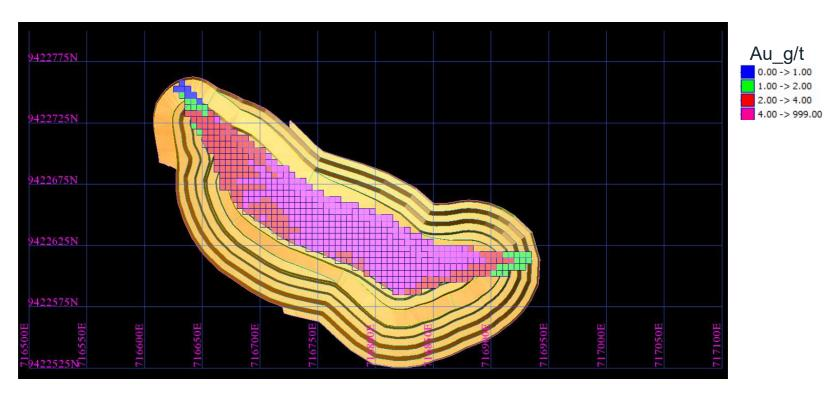
SINGIDA GOLD PROJECT – JEM – DEPOSIT & PIT DESIGN

Depth – 115m; Width – 200m; Length – 500m



SINGIDA GOLD PROJECT – CORNPATCH WEST – DEPOSIT & PIT DESIGN

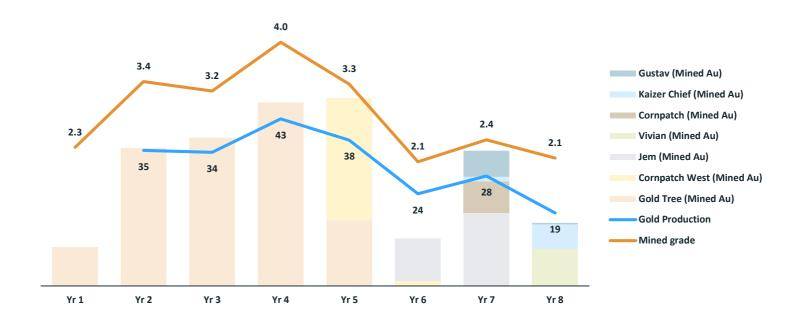
Depth – 85m; Width – 150m; Length – 360m



SINGIDA GOLD PROJECT – GOLD PRODUCTION & MINING SCHEDULE

LOM production of 221,000 oz; average annual production of 32,000 oz over initial 7-year period

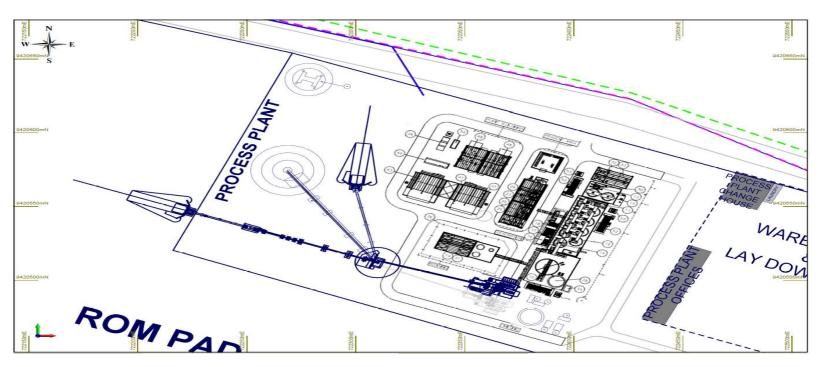
ANNUAL PRODUCTION PLAN BY MINED DEPOSIT (Koz) AND MINED GRADE (g/t)



SINGIDA GOLD PROJECT – DAILY PLANT THROUGHPUT OF 1,000 TONNES

Planned annual throughput of 365,000 t; expected gold recoveries of 91%

• Internally managed construction and installation schedule using in-house expertise



SINGIDA GOLD PROJECT – ANTICIPATED TIMELINE TO FIRST GOLD POUR

Anticipated 24-month construction period; key infrastructure already in place includes water facilities, grid power and an operating camp



- JORC 2012 Reserve announced
- **JORC Compliant** MRE announced: independently verified
- Updated Life of Mine Plan and Project **Economics** released
- Advancement of Project financing
- discussions Asset-level financing secured Plant
- engineering & design
- Mine development commences
- Early works and
- procurement Engagement of key consultants
- Civil works commence
- Pre-stripping commences
- components Construction of mining infrastructure

and

key

Manufacture

fabrication

- TSF construction Backup power Site delivery of supply
 - installed Pre-stripping
 - ore delivered to ROM stockpiles
- Finalisation of mine construction phase
- Commissioning of critical areas
- Final preparations made for first gold pour in late 2022

SINGIDA GOLD PROJECT – HIGHLY COMPELLING ECONOMICS

 $NPV_{8\%}$ (post-tax) of US\$56m at US\$1,700/oz gold spot price; Unlevered IRR 49%

LOM Operating Metrics	Units	Results	
Gold price	US\$/oz	1,500	1,700
LOM (excluding construction)	years	7.0	7.0
Total material mined	kt	36,711	36,711
Contained gold mined	koz	243	243
Strip ratio	W:O	14.2:1	14.2:1
Mill throughput	ktpy	365	365
Head grade	g/t	3.0	3.0
Processing recovery - Gold	%	91.0	91.0
Gold production	koz	221	221
Total pre-production capex	US\$m	36.8	36.8
Sustaining capital expenditure	US\$m	2.9	2.9
NPV _{8%} (post-tax)	US\$m	39.3	56.3
Unlevered IRR (post-tax)	%	38%	49%
Average annual EBITDA	US\$m	21.2	27.0

LOM Operating Cash Costs	Units	Results
Mining costs	US\$/oz	430
Processing costs	US\$/oz	224
Royalties & selling expenses	US\$/oz	128
G&A and other operating costs	US\$/oz	61
Total cash costs	US\$/oz	843



SINGIDA GOLD PROJECT – LOM FINANCIAL PROFILE

3-year payback period on upfront capital spend and LOM EBITDA of US\$189m

LOM Financial Metrics ¹	Units	LOM T	otal
Gold Revenue			'
Gold Price	US\$/oz	1,500	1,700
Gold Sales	koz	221	221
Gold Sales Revenue	US\$m	332	376
Operating Costs			
Mining	US\$m	95	95
Processing	US\$m	49	49
Royalties & Selling	US\$m	25	28
G&A and Other	US\$m	14	14
Total Operating Costs	US\$m	183	187
EBITDA	US\$m	148	189

LOM Financial Metrics ¹	Units	LOM Total
Capital Expenditure		
Pre-production capex	US\$m	37
Sustaining capital	US\$m	3
Total Capital	US\$m	39

LOM Financial Metrics ¹	Units	Results	
Project Valuation			
Gold Price	US\$/oz	1,500	1,700
Project Net Cash Flow, pre-tax	US\$m	119	160
Project Net Cash Flow, post-tax	US\$m	85	94
Post-tax NPV _{8%}	US\$m	39	56
IRR	%	38	49
Payback Period	yrs	3	3





SINGIDA GOLD PROJECT – ESTIMATED PRE-PRODUCTION COSTS

Project payback period of 3yrs following initial upfront capital spend of US\$36.8m

- Detailed capital estimate founded on third party quotations and in-country experience
- Substantial input from local suppliers key to construction strategy

Capital Item	Estimated Spend (US\$m)
Processing plant	14.3
Support services, labour & equipment	2.9
Standalone power supply	2.8
Tailings storage facility	2.5
Mining infrastructure	1.4
Other infrastructure	1.3
Commissioning stock	1.1
Subtotal - Construction Capex	26.4
Pre-production stripping	10.4
Total – Pre-Production Capex	36.8

SINGIDA GOLD PROJECT – POTENTIAL FOR SIGNIFICANT VALUE ACCRETION

Several value levers available with significant scope to further increase Singida's Project NPV

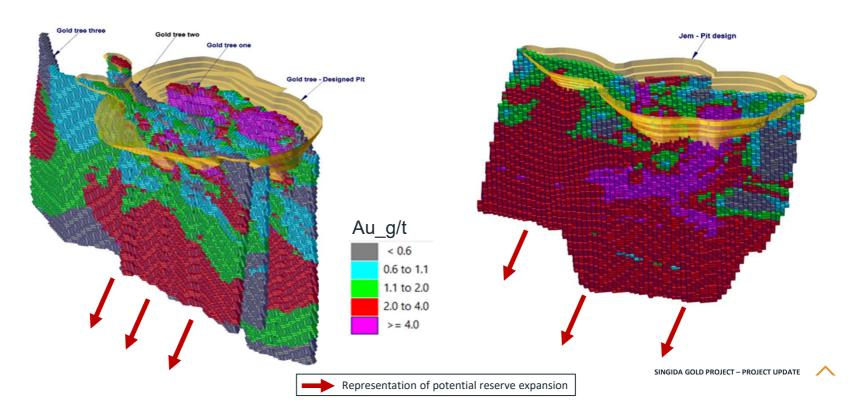
Value Levers	Potential Value Accretion
Pit shells designed assuming long-term gold spot price of US\$1,350/oz; scope to bring additional ounces into the mine plan at current spot price	\checkmark
Trade-off study underway to consider use of an owner-managed mining fleet	\checkmark
87% of the declared reserve drawn from only 3 of 7 known gold deposits	✓
Over 90% of contained ounces within declared reserve are between 0-120 metres from surface; potential for reserve expansion at depth	\checkmark
Declared reserve represents just 26% of the existing total contained resources; scope to convert ounces through additional drilling	√
Potential to add new, currently unidentified, ounces to the mine plan through exploration drilling	✓

SINGIDA GOLD PROJECT – POTENTIAL FOR RESOURCE EXPANSION AND VALUE UPSIDE

91% of contained ounces within Singida's LOM reserve are less than 120 metres from surface

Gold Tree pit designed with depth of 165 m

Jem pit designed with depth of 120 m



EMAIL

Investors: info@shantagoldltd.com
Employment: jobs@shantagold.com
General enquiries: info@shantagold.com

TANZANIA REGISTERED OFFICE

Address

Shanta Mining Co. Ltd 202, 2nd Floor, Renaissance Plaza, Plot No. 498, Haile Selassie Road, Masaki P.O. Box 79408 Dar es Salaam Tanzania

Contact numbers

Tel: +255 22 2925148-50 Fax: +255 22 2925151 Email: mining@shantagold.com www.shantagold.com

GUERNSEY REGISTERED OFFICE

Registered Address

11 New Street St Peter Port Guernsey GY1 2PF

Mailing Address

PO Box 91 11 New Street St Peter Port Guernsey GY1 3EG

Contact numbers

Tel: +44 (0) 1481 732 153 Fax: +44 (0) 1481 712 167



