SHANTA GOLD

SINGIDA GOLD MINE

5-Year Plan & 2023 Guidance





Disclaimer

This Document comprises an institutional update presentation (the "Presentation") which has been prepared by and is the sole responsibility of Shanta Gold Limited (the "Company").

This Presentation does not constitute or form part of an admission document, listing particulars or a prospectus relating to the Company or any offer for sale or solicitation of any offer to buy or subscribe for any securities nor shall it or any part of it form the basis of or be relied on in connection with, or act as any inducement to enter into, any contract or commitment whatsoever or constitute an invitation or inducement to engage in investment activity under section 21 of the UK Financial Services and Markets Act 2000. This presentation does not constitute a recommendation regarding any decision to sell or purchase securities in the Company.

Notwithstanding the above, in the United Kingdom, this Presentation is only being given to persons reasonably believed by the Company to be investment professionals within the meaning of paragraph (3) of Article 19 persons in the business of disseminiating information within the meaning of Article 47 of the Financial Services and Markets Act 2000 (Financial Promotion) Order 2005 (SI 2005/IS29), and the Proposed Offer will only be available to such persons who are also qualified investors within the meaning of section 86(7) FSMA purchasing as principal or in circumstances under section 86(2) FSMA. This Presentation is only being sent to persons reasonably believed by the Company to be investment professionals or to persons to whom it may otherwise be lawfull to distribute it. If you are not such a person (i) you should not have received this Presentation and (iii) please return this Presentation to the Company's registered office as soon as possible and take no other action. If you are not such a person who may not rely on or act upon matters communicated in this Presentation. By accepting this Presentation the recipient represents and warrants that they are a person who falls within the above description of persons entitled to receive this Presentation.

This document has not been approved by an authorised person under Section 21 of the Financial Services and Markets Act 2000 ("FSMA").

This Presentation is not intended to be distributed, or passed on, directly or indirectly, to any other class of person and in any event under no circumstances should persons of any other description rely or act upon the contents of this Presentation. This Presentation and its contents are confidential and must not be distributed or passed on, directly or indirectly, to any other person. This presentation is being supplied to you solely for your information and may not be reproduced, further distributed or published in whole or in part by any other person.

No representation or warranty, express or implied, is made or given by or on behalf of the Company, its advisers or any of their respective parent or subsidiary undertakings or the subsidiary undertakings or fan y such parent undertakings or any of the directors, officers or employees of any such person as to the accuracy, completeness or fairness of the information or opinions contained in this Presentation and no responsibility of liability is accepted by any person for such information or opinions or for any liability, howsoever arising (directly) from the use of this Presentation or its content or otherwise in connection therewith. No person has been authorised to give any information or make any representations other than those contained in this Presentation and, if given and/or made, such information or representations must not be relied upon as having been so authorised. The contents of this Presentation are not to be construed as legal, financial or tax advice.

The information has not been verified nor independently verified by the Company's advisers and is subject to material updating, revision and further amendment.

The Company has not been, and will not be, registered under the United States Investment Company Act of 1940, as amended, and investors will not be entitled to the benefits of that Act. Neither this Presentation nor any copy of it may be taken or transmitted into the United States of America or its territories or possessions (the "United States"), or distributed, directly or indirectly, in the United States, or to any U.S Person as defined in Regulation S under the Securities Act 1933 as amended, including U.S resident corporations or other entities or anise or apencies of such corporations or entities or into Canada, Australia, Japan, or the Republic of Ireland. Neither this Presentation nor any copy of it may be taken or transmitted into or distributed in Canada, Australia, Japan, or the Republic of Ireland, or any other jurisdiction which prohibits the same except in compliance with applicable securities laws. Any failure to comply with this restriction may constitute a violation of United States or other national securities law. Forward-Looking Statements. Information contained in this Presentation may include 'forward-looking statements.' All statements of historical facts included herein, including, without limitation, those regarding the Company's financial position, business strategy, plans and objectives of management for future operations (including development plans and objectives relating to the Company's business) are forward-looking statements.

Such forward-looking statements are based on a number of assumptions regarding the Company's present and future business strategies and the environment in which the Company expects to operate in future. Actual results may vary materially from the results anticipated by these forward-looking statements as a result of a variety of factors. These forward-looking statements speak only as to the date of this Presentation and cannot be relied upon as a guide to future performance. The Company expressly disclaims any obligation or undertaking to disseminate any updates or revisions to any forward-looking statements contained in this Presentation to reflect any changes in its expectations with regard thereto or any change in events, conditions or circumstances on which any statement is based.



SHANTA GOLD HIGHLIGHTS

Compelling investment case

- Producing 100,000 oz gold per year at US\$1200 1300 /oz 1
- Strong cash flow generation (EBITDA: US\$60 million)
- Reserve-based mine lives to 2028 and 2030, track record of extension
- A hugely valuable development project in West Kenya (1.8 Moz at 5.5 g/t)
- Outstanding low-cost expansion potential at Singida
- Dividend payer, excellent balance sheet (Net Cash in 6 months)
- Unhedged; fully exposed to gold price



SHANTA GOLD


SHANTA GOLD OVERVIEW

A high-quality East African ~100,000 oz p.a. gold producer with deep fundamental value

Current Capitalisation	US\$m
Share Price (30-Jun-23)	9.0 p
Market Cap	\$120
Net Debt	\$20
Enterprise Value	\$140
Dividend yield	2.2%
2023 EBITDA (Liberum research)	\$60 m
EV/EBITDA	2.3 x

Balance Sheet (at 31/3)	US\$m
Gross Debt	\$29.0
Cash & gold dore ²	\$10.0
Net Debt	\$19.6

Basic and fully diluted shares outstanding of 1,051,467,684
Includes total of 2,080 oz in dore at NLGM and in-transit



Notes:

- Market Cap calculated using 9.0p share price
- NPV based on Liberum research estimate
 - Singida Project economics prepared internally as announced 07 October 2020, using a LOM gold price of US\$1,900/oz, 8% discount rate. NPV accounts for construction capex spent
- West Kenya Project economics prepared by independent consultant Bara Consulting Pty using a LOM gold price of US\$1,700/oz, 8% discount rate (2020)







SINGIDA GOLD MINE HIGHLIGHTS

A game-changer for current production and sustainable growth

Significant production additions

- Increases Shanta Gold annual gold production by 34,000 oz pa over next 5 years
- Possible addition of a US\$6.5 m 2nd ball mill for a doubling of plant throughput

Shanta Gold production of 100,000+ oz per year

 Average annual gold production of 103,000 oz over the next 5 years

Significant exploration and expansion opportunities

- 7-year reserve-based mine life until 2030 with significant potential for expansion
- Substantial upside through potential conversion of 664 Koz outside the Mine Plan

Attractive cost base and cash flow margin

Operating Costs and AISC of US\$888 /oz and US\$1,085 /oz respectively over the next 5 years



SHANTA GOLD 2023 GUIDANCE

Company guidance of 90,000 – 98,000 oz gold production in 2023

Average of 103,000 oz pa over the next 5 years

New Luika Gold Mine

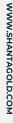
- Reiterated production of 66,000 72,000 oz gold
- AISC of US\$1,200 –1,300 /oz

Singida Gold Mine

- Production of 24,000 26,000 oz gold
- Reflects 9 months of production (Apr-Dec)
- AISC of US\$1300 1,400 /oz

Gold Production Ounces	2023 ¹	2024	2025	2026	2027 ²	Total
New Luika	71,391	74,125	76,519	73,289	49,742	345,066
Singida	26,124	31,455	37,189	38,001	36,114	168,883
Shanta Gold Tanzania	97,515	105,580	113,708	111,290	85,856	513,949

^{1.} Singida: for the 9-month period April-December 2023





^{2.} NLGM in 2027 excludes impact of reserve additions from ongoing exploration

SD-GOLD

SHANTA 2.0

Shanta has evolved with the completion of Singida

Opportunity: a disconnect between fundamental value and market valuation

The Singida Gold M	ine has chan			
Equity story	Shanta 1.0	Staying busy over the last 2 years		
Date	Then: July 2021	Now: July 2023	Change	
Gold price (US\$/oz)	1775	1945	+10%	Singida construction
Production pa (K oz)	~60	~100	+67%	
Producing mines (#)	1	2	+100%	_
Gold resources (M oz)	3.2	3.8	+20%	Two producing gold
EBITDA (US\$m) Liberum research	40	60	+50%	mines
EV / EBITDA (x)	4.2	2.4	-40%	
Market cap (US\$m)	190	125	-37 %	Takeover attempt
Share price (p)	13.0	9.0	-30%	山东黄金 SHANDONG GOLD



UPDATED SHAREHOLDER REGISTER (21 June 2023)

Overall, retail investors account for approximately half of Shanta's shareholder register

Shanta Shareholders >3% (21 June 2023)	
Hargreaves Lansdown (retail)	10.3%
Sustainable Capital	8.3%
Interactive Investor (retail)	7.3%
Directors/Insiders	5.9%
River & Mercantile	4.8%
Canaccord Genuity	4.8%
SIX SIS (custodian)	4.7%
AJ Bell (retail)	3.3%
Sub-total	49.4%


Note: Odey Asset Management updated as of 27 June 2023 holding an interest of 1.1%



SINGIDA GOLD MINE: JULY 2023



In full gold production and operations progressing well



SHANTA GOLD

5-YEAR PRODUCTION SCHEDULE

Average annual production of 34,000 oz over the next 5 years

- Greenstone gold deposit in the Lake Victoria Gold Field
- Open pit contractor mining
- CIL and gravity recovery
- 1000 tonnes per day process plant
- Designed for expansion opportunity to double throughput for US\$6.5 million

PRODUCTION		2023	2024	2025	2026	2027	Total
Open Pit							
Material Mined	M tonnes	5.8	6.0	5.1	3.6	4.9	25.3
Ore Mined	K tonnes	234	327	419	348	377	1,705
Strip Ratio	X	23.6	17.3	11.1	9.4	12.0	13.9
Grade	g/t	2.86	3.05	3.20	3.70	3.45	3.28
Contained Gold	koz	21,549	32,107	43,122	41,356	41,717	179,851
Processing							
Tonnes Milled	K tonnes	272	366	365	365	365	1,733
Head Grade	g/t	3.27	2.94	3.48	3.56	3.38	3.33
Recovery	%	91	91	91	91	91	91
Gold Produced	OZ	26,124	31,455	37,189	38,001	36,114	168,883

WWW.SHANTAGOLD.COM



5-YEAR OPERATING COST FORECAST

Increasing cashflow throughout the 5-year plan

- Average Adjusted Operating Costs of US\$888/ oz and All In Sustaining Costs ("AISC") of US\$1,085 /oz over the Plan Period
- Cash flows increase from 2025 following normalisation of waste stripping

OPERATING COSTS		2023	2024	2025	2026	2027	TOTAL
Open Pit Mining	\$/oz	667	589	389	350	381	459
Mine Overheads		180	167	141	138	146	152
Processing	\$/oz	263	274	237	232	244	248
Adjusted Operating Costs ^{1,3}	\$/oz	1,110	1,030	767	720	770	859
Royalty & Selling	\$/oz	119	137	136	136	136	134
Other (SIB, Corp, Exploration)	\$/oz	129	80	39	51	41	64
AISC ^{2,3}	\$/oz	1,357	1,247	943	908	947	1,057



^{1.} Adjusted Operating Costs are derived as the sum of mining costs, processing costs, mine overheads, by-product credit and royalty & selling costs

^{2.} AISC is derived as the sum of Adjusted Operating Costs, UG & OP development costs and other costs (stay in business ("SIB") capital expenditure, corporate overheads and sustaining exploration)

^{3.} Figures may not total exactly due to rounding.

WWW.SHANTAGOLD.COM



SINGIDA GOLD MINE - VALUE UPSIDE

Value levers available with significant scope to further increase Singida's Project NPV

CURRENT POSITION

Pit shells designed assuming long-term gold spot price of US\$1,350/oz;

Recovery rates planned at 91%

Gravity recovery planned for 40% of total

Gold purity estimated at 80%

Declared gold reserves just 26% of existing total contained resources

Only 75,000 meters of drilling completed to date

UPSIDE POTENTIAL

Add ounces to mine plan at ~\$1,500 current spot price, grow NPV

Potential for higher gold recoveries, >ounces, >cashflow

Gravity recovery being assessed, >ounces, >cashflow

Gold purity being assessed, >ounces, >cashflow

Explore, add reserves, increase mine life, and grow NPV

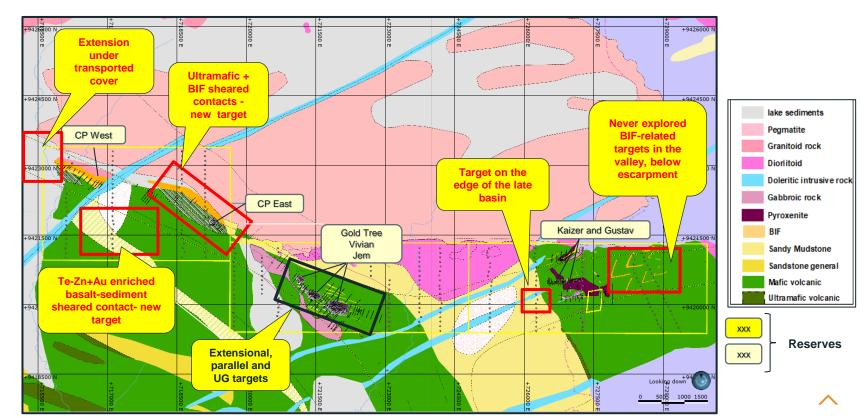






EXPLORATION AND FUTURE POTENTIAL

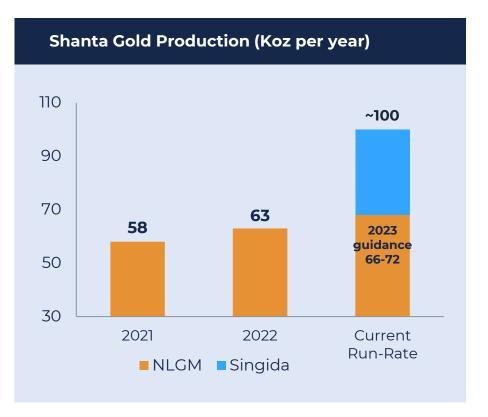
Upside potential from resources (9.8 Mt grading 2.11 g/t for 664,000 oz) currently sitting outside the reserve-based Plan





SUMMARY: AFRICA'S NEWEST 100,000 oz PER YEAR GOLD PRODUCER

Diversified income stream with excellent growth



Drilling planned at all three assets in 2023

NLGM

- Mine life extension and reserve additions
- Regional consolidation

Singida

- In production and underexplored
- Process plant designed for expansion

West Kenya

- Accounts for 48% of Shanta's resources
- Potential to more than double Shanta Gold's production

SHANTA GOLD

EXPECTED NEWSFLOW

Upcoming operating results and drilling news



TANZANIA REGISTERED OFFICE

Address

Shanta Mining Co. Ltd 202, 2nd Floor, Renaissance Plaza, Plot No. 498, Haile Selassie Road, Masaki P.O. Box 79408 Dar es Salaam Tanzania

Contact numbers

Tel: +255 22 2925148-50 Fax: +255 22 2925151 Email: mining@shantagold.com www.shantagold.com

GUERNSEY REGISTERED OFFICE

Registered Address

11 New Street St Peter Port Guernsey GYI 2PF

Mailing Address

PO Box 91 11 New Street St Peter Port Guernsey GY1 3EG

Contact numbers

Tel: +44 (0) 1481 732 153 Fax: +44 (0) 1481 712 167



