Shanta Gold Acquisition of Barrick Gold's Kenya Projects High grade resources added to Shanta Gold's regional portfolio

5 May 2020



Disclaimer

This Document comprises an institutional update presentation (the "Presentation") which has been prepared by and is the sole responsibility of Shanta Gold Limited (the "Company"). This Presentation does not constitute or form part of an admission document, listing particulars or a prospectus relating to the Company or any offer for sale or solicitation of any offer to buy or subscribe for any securities nor shall it or any part of it form the basis of or be relied on in connection with, or act as any inducement to enter into, any contract or commitment whatsoever or constitute an invitation or inducement to engage in investment activity under section 21 of the UK Financial Services and Markets Act 2000. This presentation does not constitute a recommendation regarding any decision to sell or purchase securities in the Company.

Notwithstanding the above, in the United Kingdom, this Presentation is only being given to persons reasonably believed by the Company to be investment professionals within the meaning of paragraph (5) of Article 19 persons in the business of disseminating information within the meaning of Article 47 of the Financial Services and Markets Act 2000 (Financial Promotion) Order 2005 (SI 2005/1529) or to high net worth companies or unincorporated associations and any person to whom the communication may otherwise lawfully be made within the meaning of paragraph (2) of Article 49 of the Financial Services and Markets Act 2000 (Financial Promotion) Order 2005 (SI 2005/1529), and the Proposed Offer will only be available to such persons who are also qualified investors within the meaning of section 86(7) FSMA purchasing as principal or in circumstances under section 86(2) FSMA. This Presentation is only being sent to persons reasonably believed by the Company to be investment professionals or to persons to whom it may otherwise be lawful to distribute it. If you are not such a person

(i) you should not have received this Presentation and (ii) please return this Presentation to the Company's registered office as soon as possible and take no other action. If you are not such a person you may not rely on or act upon matters communicated in this Presentation. By accepting this Presentation the recipient represents and warrants that they are a person who falls within the above description of persons entitled to receive this Presentation.

This document has not been approved by an authorised person under Section 21 of the Financial Services and Markets Act 2000 ("FSMA").

This Presentation is not intended to be distributed, or passed on, directly or indirectly, to any other class of person and in any event under no circumstances should persons of any other description rely or act upon the contents of this Presentation. This Presentation and its contents are confidential and must not be distributed or passed on, directly or indirectly, to any other person. This presentation is being supplied to you solely for your information and may not be reproduced, further distributed or published in whole or in part by any other person.

No representation or warranty, express or implied, is made or given by or on behalf of the Company, its advisers or any of their respective parent or subsidiary undertakings or the subsidiary undertakings of any such parent undertakings or any of the directors, officers or employees of any such person as to the accuracy, completeness or fairness of the information or opinions contained in this Presentation and no responsibility or liability is accepted by any person for such information or opinions or for any liability, howsoever arising (directly or indirectly) from the use of this Presentation or its content or otherwise in connection therewith. No person has been authorised to give any information or make any representations other than those construed as legal, financial or tax advice.

The information has not been verified nor independently verified by the Company's advisers and is subject to material updating, revision and further amendment.

The Company has not been, and will not be, registered under the United States Investment Company Act of 1940, as amended, and investors will not be entitled to the benefits of that Act. Neither this Presentation nor any copy of it may be taken or transmitted into the United States of America or its territories or possessions (the "United States"), or distributed, directly or indirectly, in the United States, or to any U.S Person as defined in Regulation S under the Securities Act 1933 as amended, including U.S resident corporations or other entities organised under the laws of the United States or any state there of or non-U.S branches or agencies of such corporations or entities or into Canada, Australia, Japan, or the Republic of Ireland. Neither this Presentation nor any copy of it may be taken or transmitted into a distributed in Canada, Australia, Japan, or the Republic of Ireland. Neither this Presentation nor any copy of it may be taken or transmitted into restriction may constitute a violation of United States or other national securities law. Forward-Looking Statements. Information contained in this Presentation may include 'forward-looking statements'. All statements of historical facts included herein, including, without limitation, those regarding the Company's financial position, business strategy, plans and objectives of management for future operations (including development plans and objectives relating to the Company's business) are forward-looking statements.

Such forward-looking statements are based on a number of assumptions regarding the Company's present and future business strategies and the environment in which the Company expects to operate in future. Actual results may vary materially from the results anticipated by these forward-looking statements as a result of a variety of factors. These forward-looking statements speak only as to the date of this Presentation and cannot be relied upon as a guide to future performance. The Company expressly disclaims any obligation or undertaking to disseminate any updates or revisions to any forward-looking statements contained in this Presentation to reflect any changes in its expectations with regard thereto or any change in events, conditions or circumstances on which any statement is based.



Experienced African Management and Board

Management and directors own 9.3% of Shanta Gold (AIM:SHG)

On today's call

Executive Directors



Eric Zurrin CEO

18 years' experience in mining including 7 years in Tanzania
Previously CFO of Shanta Gold
Formerly with UBS Investment Bank covering Metals & Mining Africa/ Middle East

Luke Leslie CFO

- 18 years' experience in mining including 7 years in Tanzania and 4 years in China
- Previously with UBS Investment Bank covering Metals & Mining Africa/ Middle East
- Formerly management consultant at Accenture



Tony Durrant Chairman

- Former Global Head of Metals & Mining at UBS Investment Bank
- Currently Chairman of the Investment Advisory Committee Arias Resource Capital Management

Non-Executive Directors:

Rob Fryer

- Led global mining practice at Deloitte
- 40 years' experience in audit/financial



Keith Marshall

- 35 years' experience 22 years with Rio Tinto
- Former President of Oyu Tolgoi in Mongolia and MD Palabora in South Africa



Ketan Patel

- MD of Export Trading Group, soft commodity trading in 22 countries across Africa
- Founder Shanta Gold



Shanta Gold – overview

- In production since 2013
- Total reserves and resources of 3.1 million ounces (inclusive of West Kenya Project)

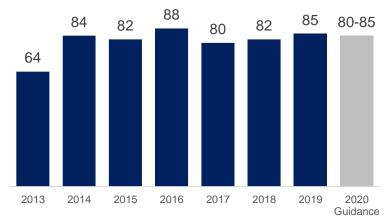
2019 highlights

- Gold production: 84.5 koz, better than guidance
- AISC¹ of US\$777/oz, better than guidance
- Cash costs of US\$544/oz
- EBITDA² of US\$48 m
- Net debt³ down 55% to US\$14.3m
- Mine life extended at New Luika

2020 guidance

Gold production of 80–85k oz at New Luika
 AISC^{1,4} of US\$830-880/oz

Reliable, low cost producer (koz)



Summary Capitalisation

Share Price (GBP) (4May2020)	11.0 p
Market capitalization	US\$108 m
Net debt (31Mar2020)	US\$15 m
Enterprise Value	US\$123 m
Enterprise Value 2019A EBITDA *	US\$123 m US\$48 m

* Based on average 2019A realised price of US\$1377/oz



Development costs at the Bauhinia Creek, Luika and Ilunga underground operations are not included in AISC

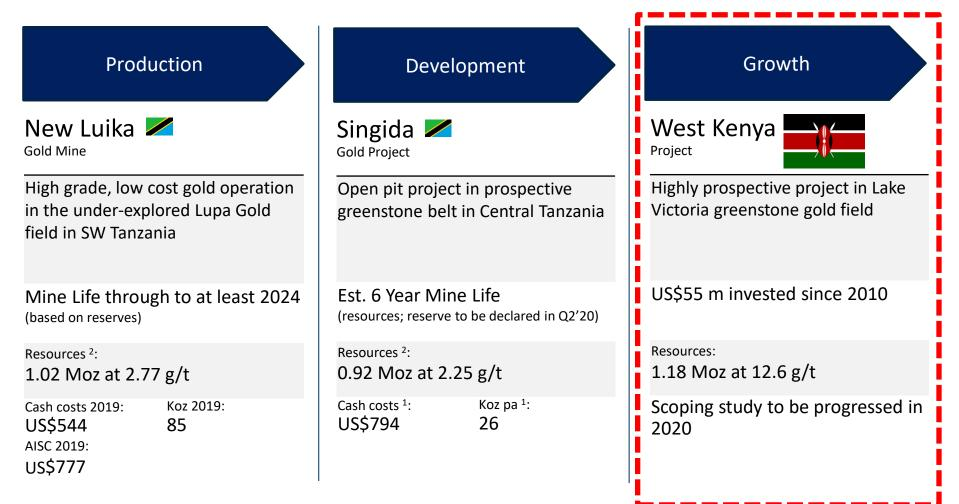
2. Before non-cash loss on unsettled forward contracts

3. Includes liquidity available from unsold doré at refinery

Includes non-cash impact of reduction in ROM stockpile (US\$/20/oz), higher royalties due to higher gold price (US\$20/oz), open pit mining (US\$40/oz)

Shanta Gold: Gold production and compelling growth

Strong cashflow (2019 EBITDA of US\$48m) supporting a highly compelling growth pipeline



1. Announced 5 Dec 2018 before resource upgrade

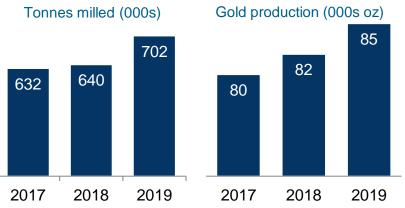
2. Updated company-wide reserve and resource statement expected in Q2



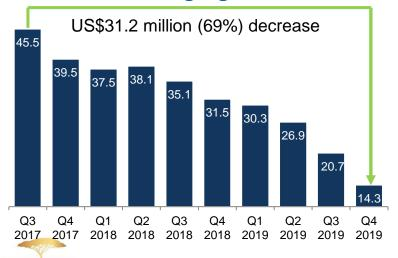
Background to acquisition

Shanta's deleveraged balance sheet has increased flexibility to pursue value driven growth

Production improvement...



... and deleveraging (Net Debt in US\$m) 1



SHANTA GOLD

...lower costs and higher EBITDA...



Key achievements over last 3 years

- ✓ Achieved US\$8.9 m p.a. cost savings in 2018
- ✓ Beat cost guidance in 2018
- ✓ Exceeded gold production guidance in 2019
- ✓ US\$31 m (69%) reduction in net debt
- Successfully built the Ilunga underground mine on budget and ahead of schedule in 2019
- ✓ Mine life extension at New Luika Gold Mine
- ✓ Singida Mineral Resource Estimate
- ✓ 44% reduction in TRIFR since 2017; No LTIs in 25 months; no fatalities

Acquisition highlights: *High Grade West Kenya Project*

Highly complementary to Shanta's existing production and development portfolio



- Believed to be one of the highest grading +1 Moz gold deposits in Africa
- Covers 1,161 sq km within the highly prospective Lake Victoria greenstone gold fields located in NW Tanzania and SW Kenya
 - Home to Global Tier 1 assets including North Mara and Geita Gold Mine

Approximately US\$55 m invested in exploration activities since 2010

221,000 meters drilling, 80,000 soil samples, regional IP

Historical gold production of approx. 259 Koz at 12.3 g/t from Rosterman mine

Included in the West Kenya Project, 9 km from main site in Liranda Corridor

V

Scoping Study and project economics to be progressed

Shanta focused on unlocking value and progressing project

Transaction rationale

Shanta is one of the lowest cost practitioners of Long Hole Open Stoping underground mining, the expected mining method for the West Kenya Project

High quality asset	 Acquisition of a high-quality gold project with high grade gold resource Inferred NI 43-101 resource of 1,182,000 ounces gold grading 12.6 g/t
Long term exploration potential	 Major presence in a geologically rich and underexplored greenstone gold region
Diversification	 Expands Shanta's operating presence in East Africa across Tanzania and Kenya Underground mining specialist with a diversified portfolio of assets delivering growth
Growth	 Increases Shanta's gold resource inventory to over 3 Moz contained gold with the prospect of future growth
Complementary asset	 Established Centre of Excellence at the New Luika Gold Mine to advance the West Kenya Project and complement the project team based in Kisumu, Kenya Complementary language and legal systems between Tanzania and Kenya based on English law

Shanta Gold: 3 assets containing 3.1 Moz across East Africa





Transaction summary

Shanta cash and available liquidity¹ of US\$13.7 million as at 31 Dec 2019

Transaction	 Shanta Gold has entered into a definitive agreement pursuant to which it will acquire 100% of the shares of Barrick's subsidiary Acacia Exploration (Kenya) Ltd. ("AEKL") from two subsidiaries of Barrick Gold Corporation ("Barrick"). AEKL's primary asset is a 100% interest in licences held by Afriore ("West Kenya", "Project")
Consideration	 US\$7 million cash US\$7.5 million shares Barrick to become Shanta's fifth largest shareholder with 6.4% interest 2% life of mine NSR covering the Project Licences Shanta to inherit certain liabilities and to adjust for certain working capital items, for up to an additional US\$4 m in cash consideration to settle third party liabilities on or after Closing
Conditions	 Required regulatory approvals in Kenya include standard consents from the Mining Authorities to the assignment of interests and the transfer of Prospecting Licences approval of the Transaction by the Competition Authority of Kenya registration of the Company's interest in the Project Licences by the Mining Authorities
Timeline	 Transaction announcement: 10 February 2020 Transaction expected to close around mid-2020



 Derived as unrestricted cash, restricted cash and the sale value of bullion available for sale at the end of the Period (net of royalties and expected selling costs and including 2,841 oz Au delivered to Switzerland for refining prior to 31 December 2019, for which proceeds remained unremitted at the end of December 2019

West Kenya Gold Project

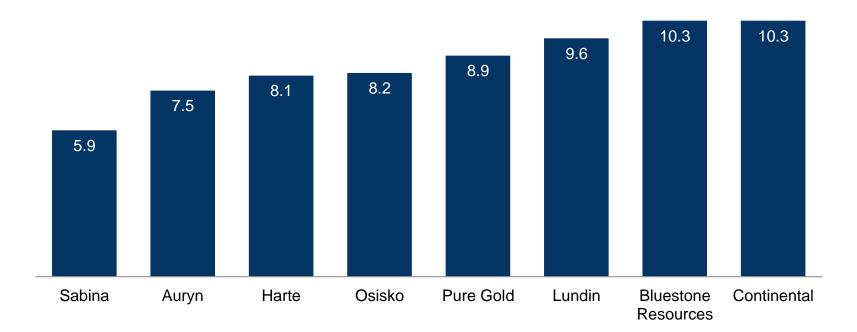
Asset Overview



Selected global high grade gold resources

M&I Resource Grade (g/t)





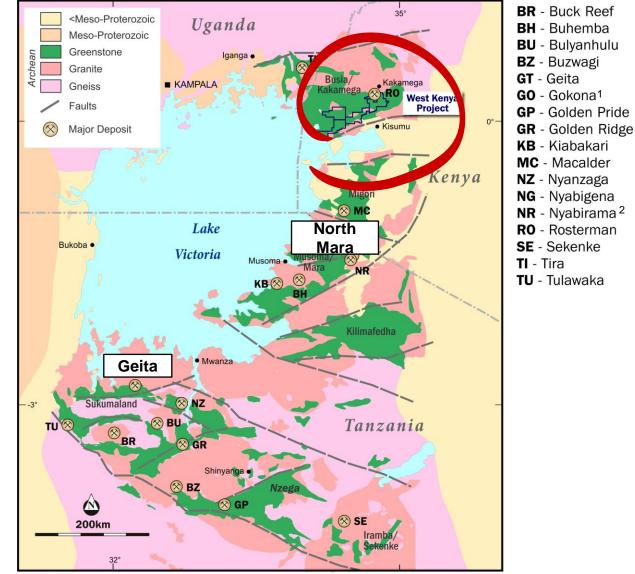
Sources: Corporate disclosure as of 1 September 2019 1. Sabina grades represent Black River Project



The well endowed Lake Victoria Gold Field

 The West Kenya project area covers the northern most greenstone belt in the Lake Victoria gold field

Home to Global Tier 1 assets and over 35 million ounces of gold production since 1990




Source: CEIC data



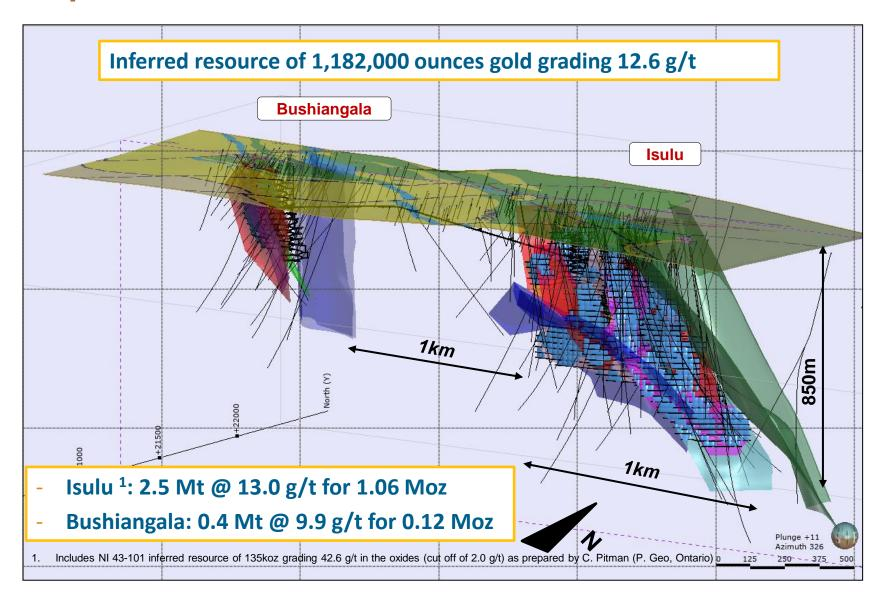
1. Gokona: North Mara underground mine 2. Nyabirama: North Mara open pit mine

Unique deposit with significant visible gold

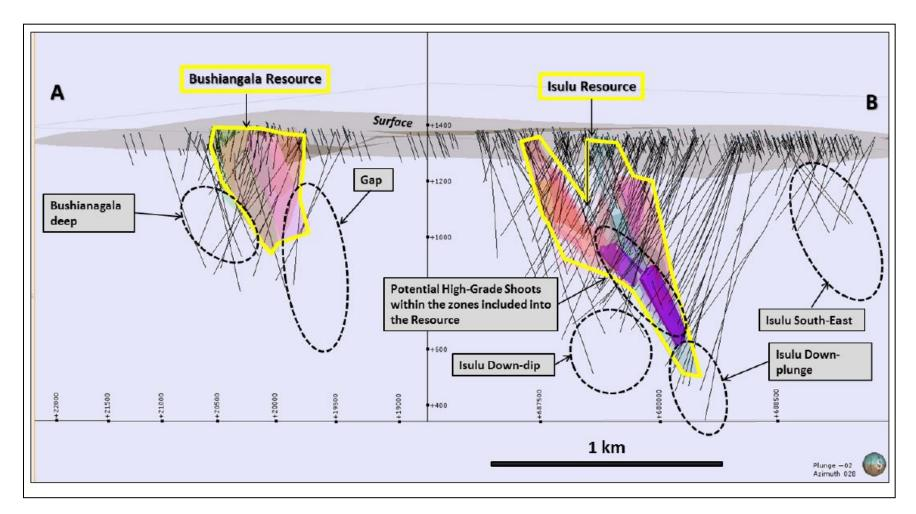
- **Visible gold recorded in 62 drill holes (out of 190 drilled) comprising the resource**
- 36 mineralised zone intercepts returned multiple occurrence of visible gold



Believed to be one of the highest grading +1 Moz gold deposits in Africa



Numerous targets to significantly increase the gold resource





Summary



Summary highlights and future work

Updated mineral resource estimate and process to reach a construction decision could take up to 36 months

Transaction summary

- ✓ Inferred Mineral Resource Estimate of 1.2 Moz gold grading 12.6 g/t
- ✓ 1,161 sq km within the Lake Victoria greenstone gold field
- Extensive exploration data set following US\$55 m invested in exploration since 2010
- Historical gold production of approximately 259,000 oz at 12.3 g/t from Rosterman mine within the Project licences

Future work planned by Shanta

- Progressing a scoping study
- Infill drilling campaign
- Pre-Feasibility Study
- Definitive Feasibility Study



Appendix



Pro forma shareholder register

> Post Closing, around mid-2020, Barrick will become a 6.4% shareholder in Shanta Gold

Shareholder	# shares (million)	% interest
Odey	147	17.3
Sustainable Capital	95	11.1
Majedie	58	6.8
Hargreaves Lansdown	55	6.5
Barrick	55	6.4
River & Mercantile	44	5.2
Management & Board	74	8.7
Other	321	37.8
Total	849	100%

Source: Shareholder register as of 31 Dec 2019 adjusted for issuance to Barrick and PDMR update in January 2020



Kenya country overview

Kenya is the largest economy in East Africa and sixth largest in Sub Saharan Africa

Snapshot		
Population 2019	48 million	
Capital City	Nairobi	
Religion	Christian (85%) / Muslim, other	
Economy		
GDP 2019	US\$99 billion	
Primary Industries	Agriculture, manufacturing, telecommunications, services sector and tourism	
GDP Growth (16-19)	5-6%	
Political		
System	Parliamentary republic (democratic)	
Elections	Every 5 years (most recently in August 2017)	

Source: World Bank, various



Kenya mining regime

- Primary gold field: Lake Victoria
- Sophisticated infrastructure network
- Corporate tax rate—30%
- Royalty—5%
- State free carried interest: 10% upon award of a mining licence
- AIM and ASX listed Base Resources' (AIM, ASX: BSE) Kwale Project is the country's only large scale mine

Complementary language and legal systems between Tanzania and Kenya based on English law

History of West Kenya Project

History of colonial small-scale gold mining dating back to the 1920's; mining ceased in 1950's

Period	Owner and activity
1929-1945	Small scale and alluvial gold mining
1960-1990s	UNDP/GOVT Regional base metals and gold exploration
1988	San Martin Ltd awarded prospecting licence (SL123)
2001-2007	AfriOre JV and acquisition of SL123 prospecting licence
2003-2007	AfriOre granted licence (SL 213) in 2003 and progresses exploration
2007	Lonmin acquires AfriOre
2010	Aviva Mining Corp JV with AfriOre, earning 51% of both licences (SL 123 and 213)
2012	African Barrick Gold (ABG) acquires Aviva's 51% interest for US\$20 million.
	ABG also acquires Aviva's 75% interest in JV with Advance Gold (Gold Rim Ltd).
2015	ABG pays an additional U\$5 million to terminate JV with AfriOre, now beneficially owning 100% of the licences
2013-2018	Acacia (formerly ABG) invests US\$45 million in exploration activities drilling 221,000 metres (DD/RC/AC). Declares a maiden NI 43-101 resource in 2017 and updated to 1.2 Moz at 12.6 g/t in 2018.
2019	Barrick acquires 100% of Acacia



www.shantagold.com twitter.com/shanta_gold